

Durham Campus

Applied Artificial Intelligence & Financial Analytics Dual Post-Graduate Certificate

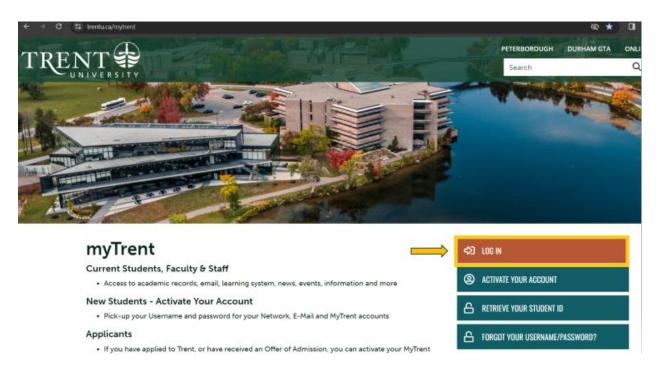
Registration Guide
Fall Term 1 & Winter Term 2
September 2024 Entry

Registration Steps

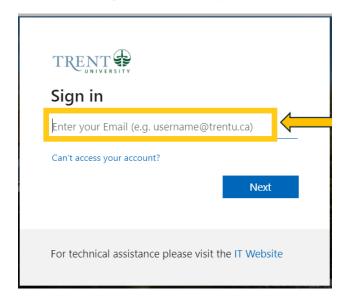
1. In the search bar, type https://www.trentu.ca/mytrent/



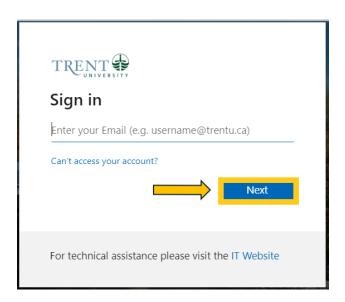
2. To the right of the screen > click Log In



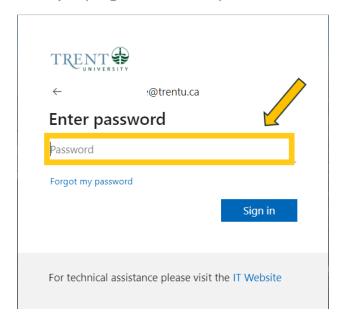
3. Enter your **Trent email address** (<username>@trentu.ca)



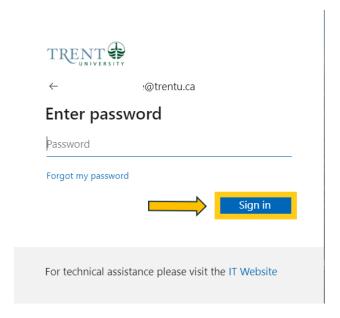
4. Click Next



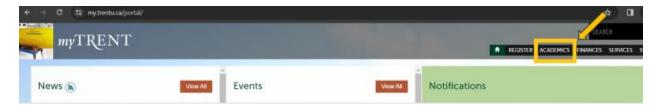
5. Enter your password



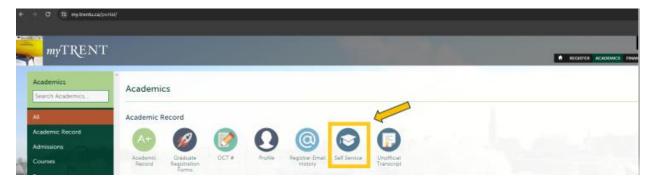
6. Click Sign in



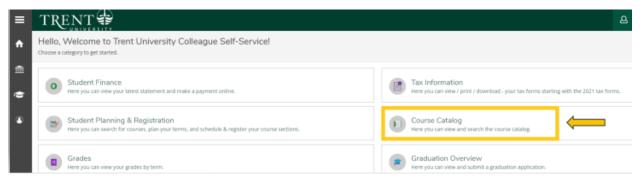
7. At the top right corner of myTrent portal, click **Academics** tabs



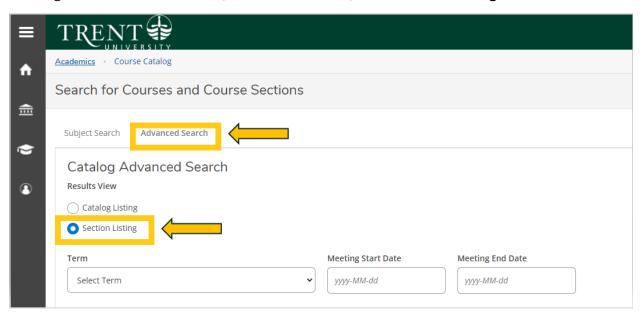
8. Within the Academics Tab, under the Academic Record header > click **Self Service** (blue image of **graduation cap**)



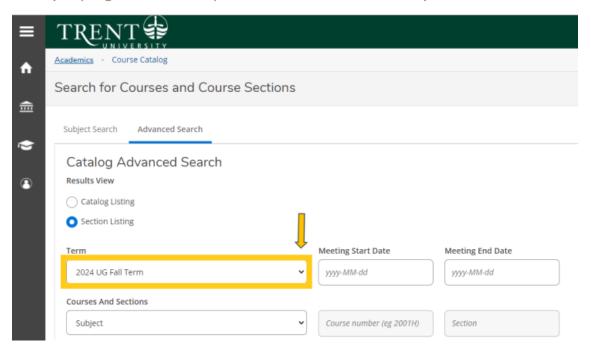
9. Once redirected to Self Service, click on Course Catalog to select Term 1 fall courses



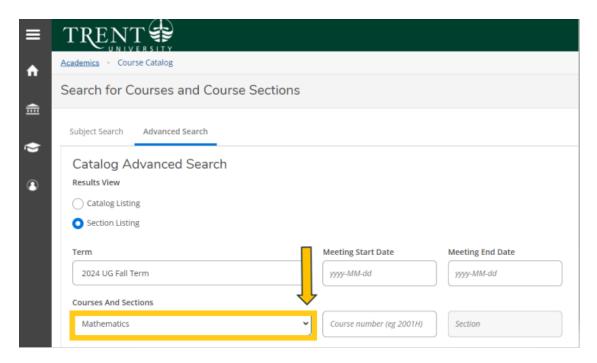
10. Using the Advanced Search Tab, under Results View, select Section Listing



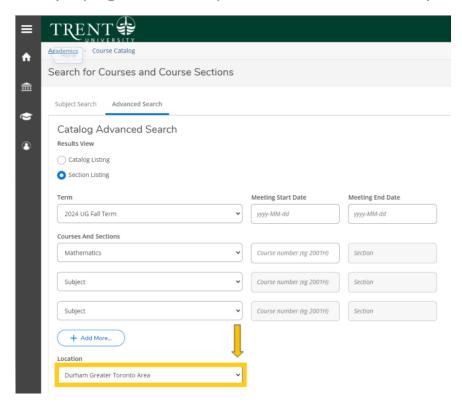
11. Under Term, select 2024 UG Fall Term from the drop-down menu



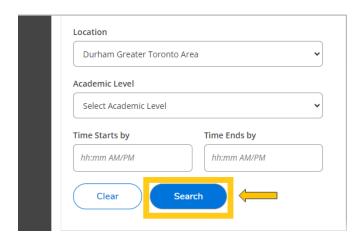
12. Under Courses And Sections, select **Mathematics** from the drop-down menu



13. Under Location, select **Durham Greater Toronto Area** from the drop-down menu



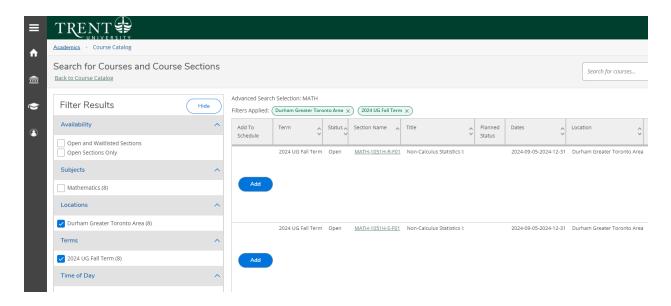
14. Click Search



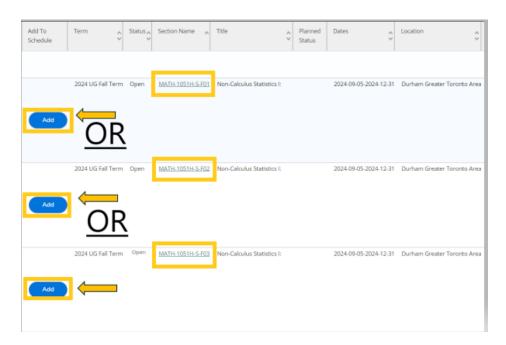
15. You will be directed to the course listing page. You will need to scroll through this page to locate the required **2024 UG Term 1 fall Mathematics** course. The courses will appear in numerical order. On this step you are planning your courses.

Required Term 1 fall MATH course:

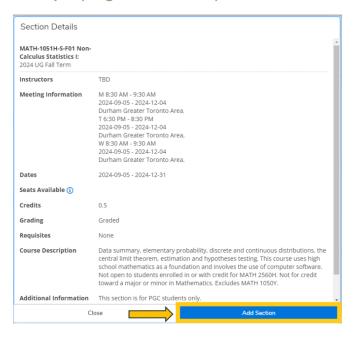
- MATH 1051H: Non-Calculus Statistics I
 - o MATH-1051H-S-F01 or MATH-1051H-S-F02 or MATH-1051H-S-F03



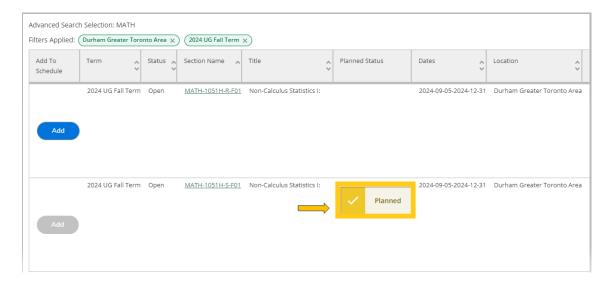
16. Locate MATH-1051H-S-F01 or MATH-1051H-S-F02 or MATH-1051H-S-F03 > click Add (add one section)



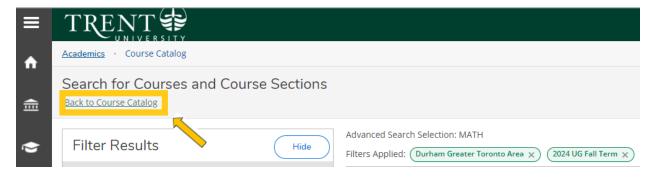
17. A pop-up menu will appear with additional course information, click **Add Section** (bottom right of screen)



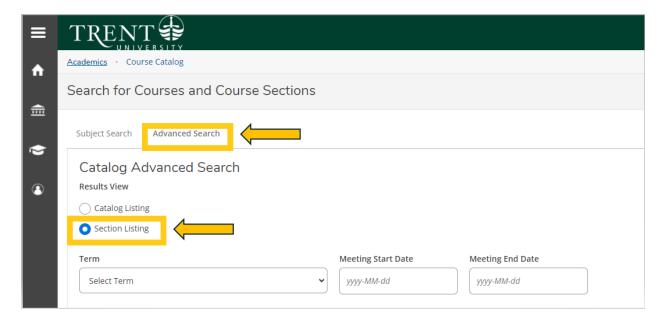
18. The course will then show as 'Planned', registration is not complete



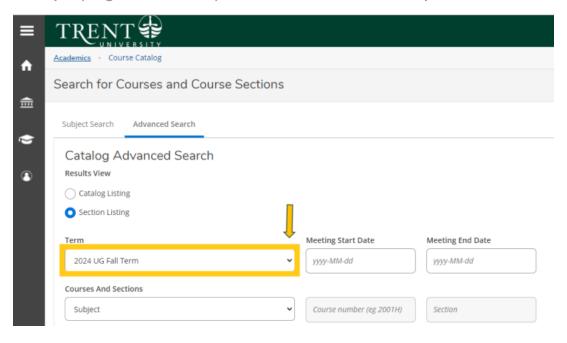
19. Once you have added the required MATH fall course > Click **Back to Course Catalog** in the top left-hand corner of the page



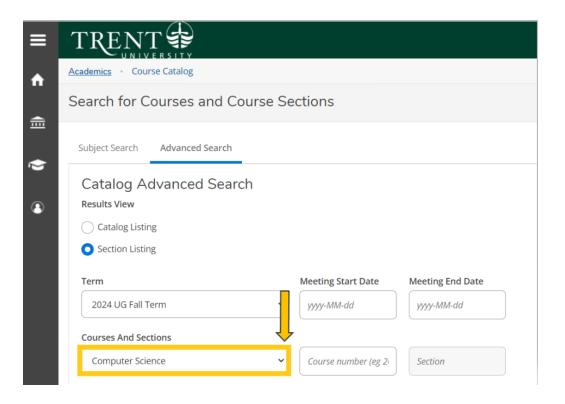
20. Using the Advanced Search Tab, under Results View, select Section Listing



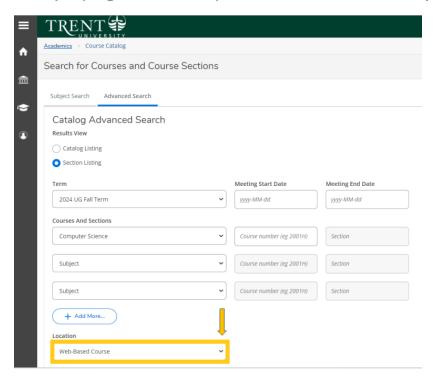
21. Under Term, select 2024 UG Fall Term from the drop-down menu



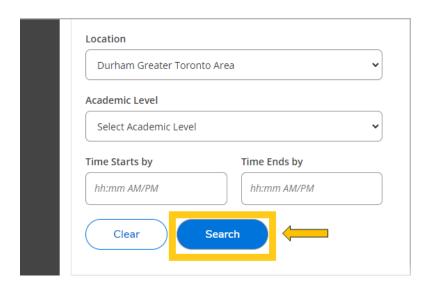
22. Under Courses And Sections, select Computer Science from the drop-down menu



23. Under Location, select Web-Based Course from the drop-down menu



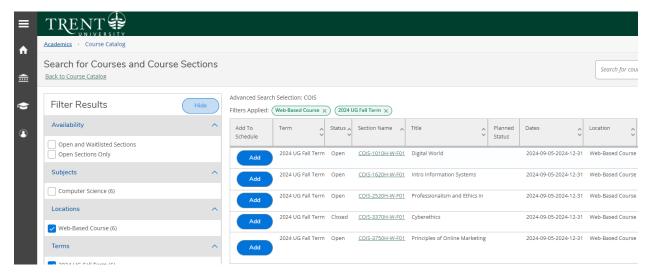
24. Click Search



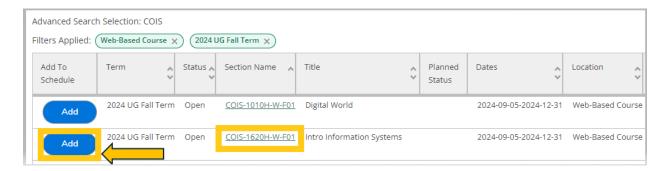
25. You will be directed to the course listing page. You will need to scroll through this page to locate the required **2024 UG Term 1 fall Computer Science** web-based course. The courses will appear in numerical order. On this step you are planning your courses.

Required Term 1 fall COIS web-based course:

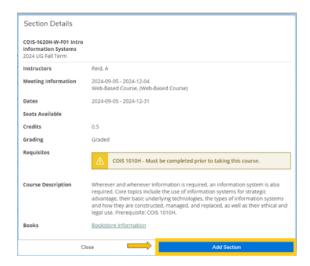
- COIS 1620H: Intro to Information Systems
 - o COIS-1620H-W-F01



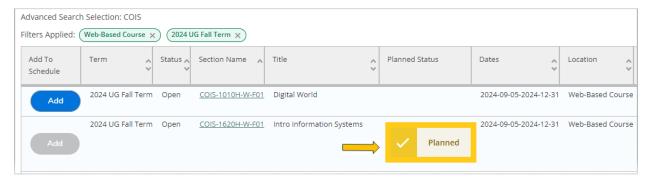
26. Locate COIS-1620H-W-F01



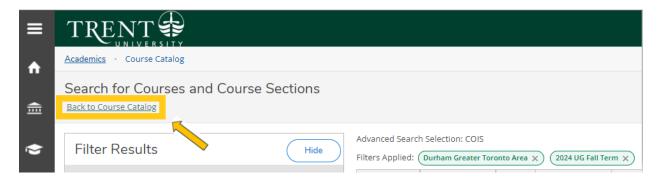
27. A pop-up menu will appear with additional course information, click **Add Section** (bottom right of screen)



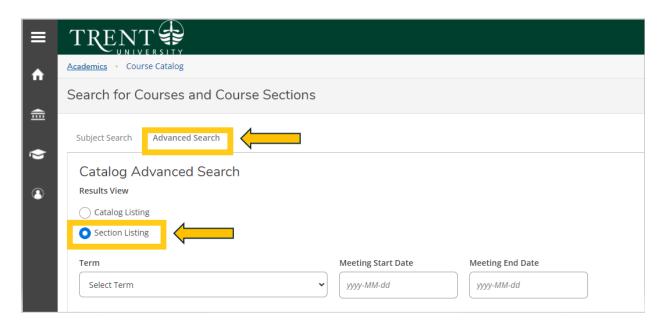
28. The course will then show as 'Planned', registration is not complete



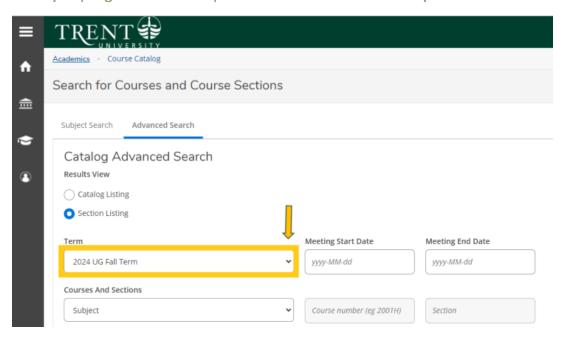
29. Once you have added the required web-based COIS fall course > Click Back to Course Catalog in the top left-hand corner of the page



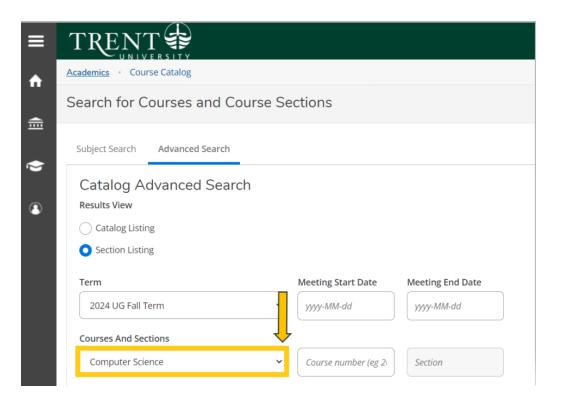
30. Using the Advanced Search Tab, under Results View, select Section Listing



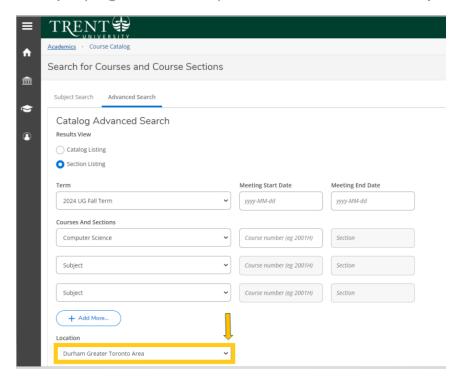
31. Under Term, select 2024 UG Fall Term from the drop-down menu



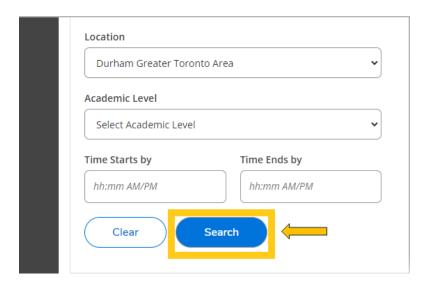
32. Under Courses And Sections, select Computer Science from the drop-down menu



33. Under Location, select **Durham Greater Toronto Area** from the drop-down menu



34. Click Search

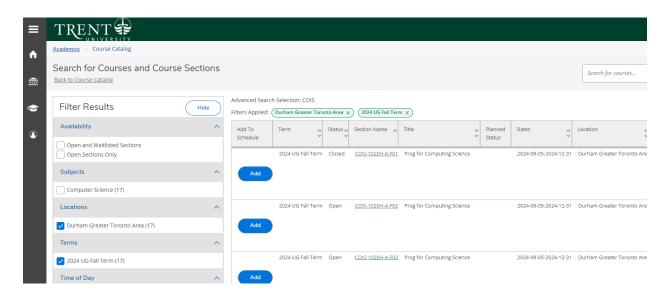


35. You will be directed to the course listing page. You will need to scroll through this page to locate the remaining required **2024 UG Term 1 fall Computer Science** course. The courses will appear in numerical order. On this step you are planning your courses.

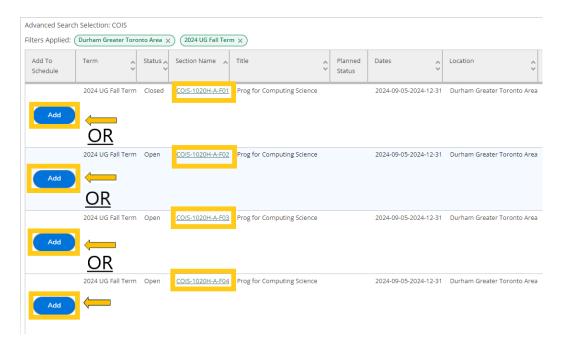
Required Term 1 fall COIS course:

• COIS 1020H: Programming for Computer Science

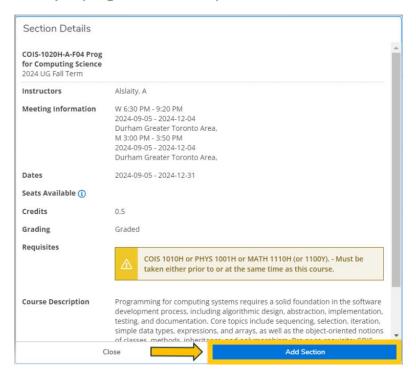
 COIS-1020H-A-F01 or COIS-1020H-A-F02 or COIS-1020H-A-F03 or COIS-1020H-A-F04



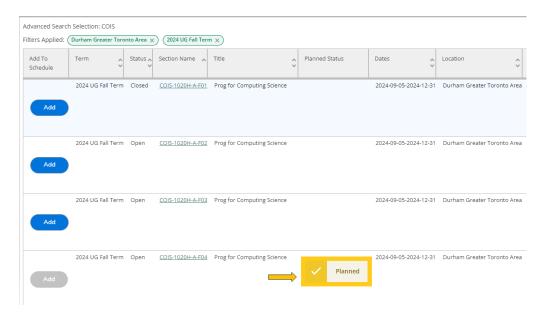
36. Locate COIS-1020H-A-F01 or COIS-1020H-A-F02 or COIS-1020H-A-F03 or COIS-1020H-A-F04> click Add (add one section)



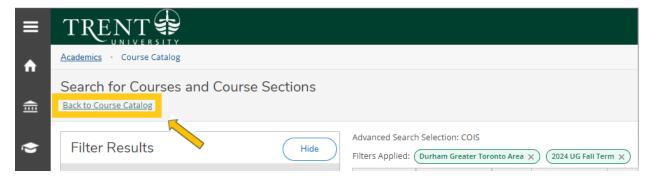
37. A pop-up menu will appear with additional course information, click **Add Section** (bottom right of screen)



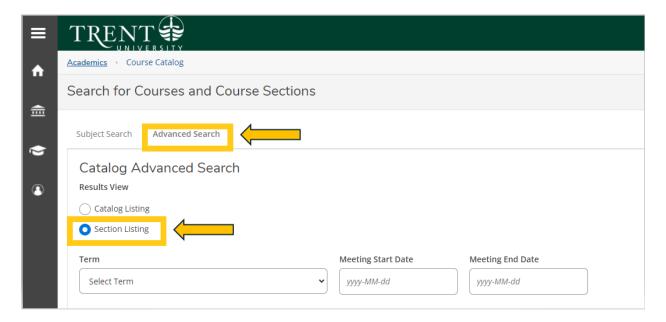
38. The course will then show as 'Planned', registration is not complete



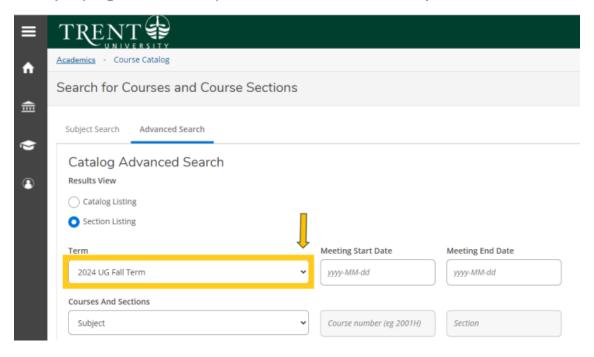
39. Once you have added the required COIS fall courses > Click **Back to Course Catalog** in the top left-hand corner of the page



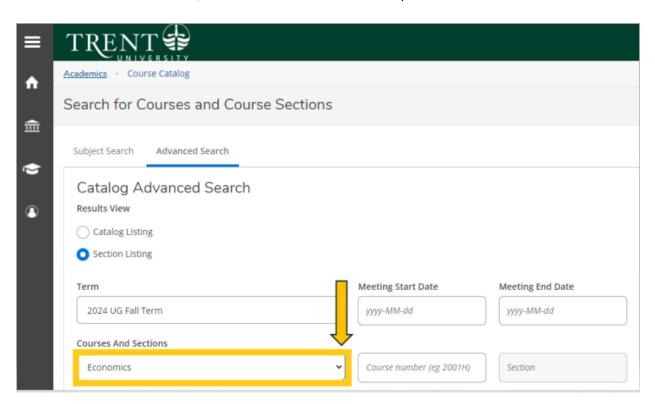
40. Using the Advanced Search Tab, under Results View, select Section Listing



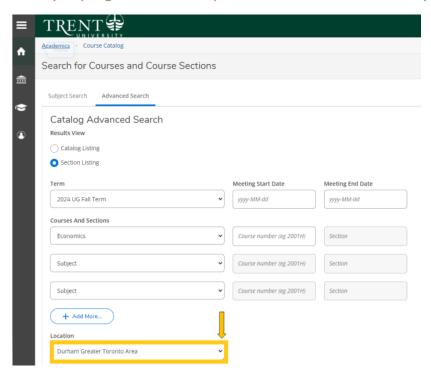
41. Under Term, select **2024 UG Fall Term** from the drop-down menu



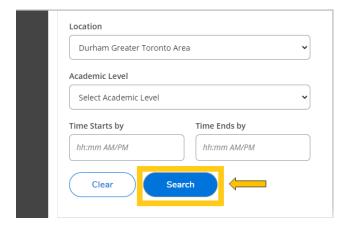
42. Under Courses And Sections, select **Economics** from the drop-down menu



43. Under Location, select **Durham Greater Toronto Area** from the drop-down menu



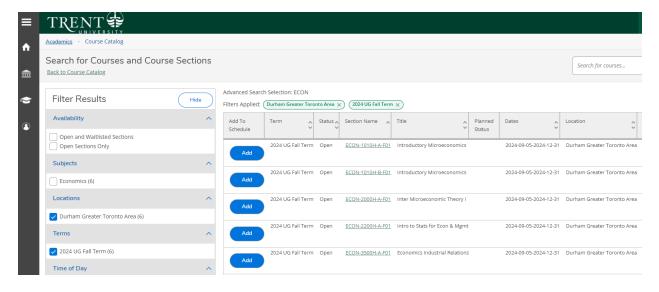
44. Click Search



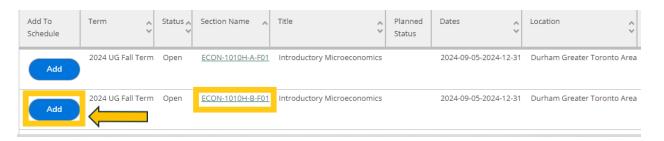
45. You will be directed to the course listing page. You will need to scroll through this page to locate the required **2024 UG Term 1 fall Economics** course. The courses will appear in numerical order. On this step you are planning your courses.

Required Term 1 fall ECON course:

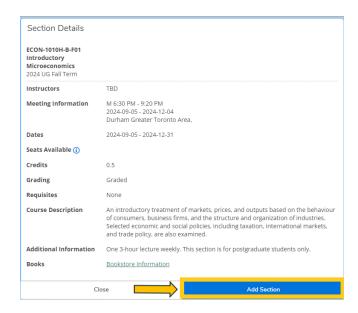
- ECON 1010H: Micro-Economics
 - o ECON-1010H-B-F01



46. Locate ECON-1010H-B-F01 > click Add



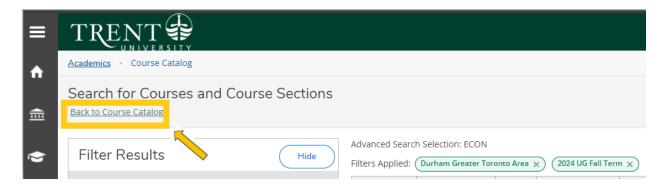
47. A pop-up menu will appear with additional course information, click **Add Section** (bottom right of screen)



48. The course will then show as 'Planned', registration is not complete

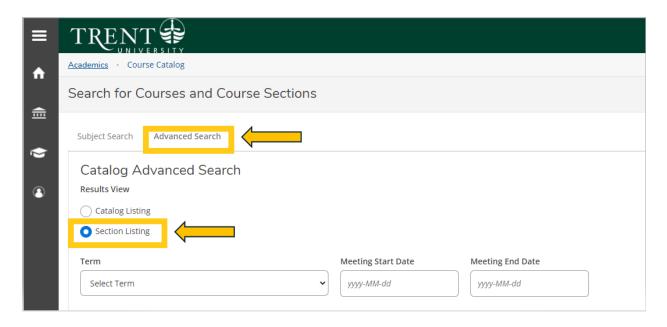


49. Once you have added the required ECON fall course > Click **Back to Course Catalog** in the top left-hand corner of the page

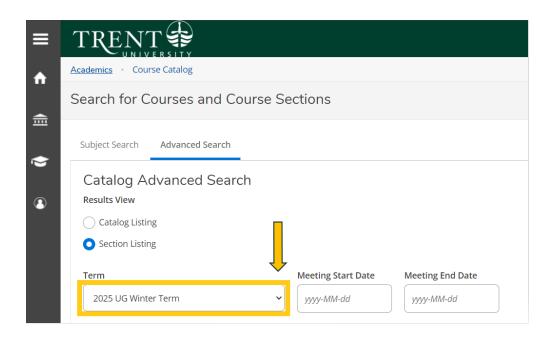


50. Next you will need to **add** your **Term 2 winter courses**.

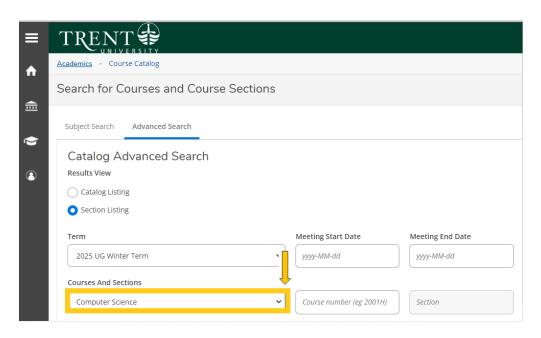
You will now need to locate the required COIS web-based winter course. Using the Advanced Search Tab, under Results View, select **Section Listing**



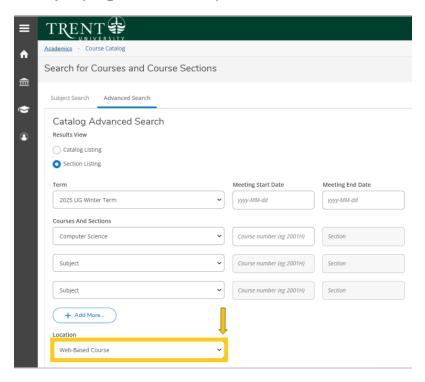
51. Under Term, select **2025 UG Winter Term** from the drop-down menu



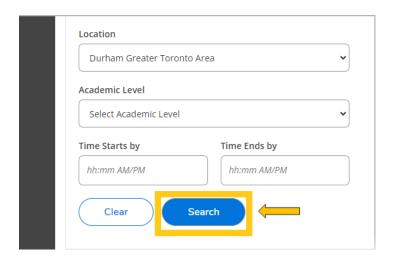
52. Under Courses And Sections, select Computer Science from the drop-down menu



53. Under Location, select Web-Based Course from the drop-down menu



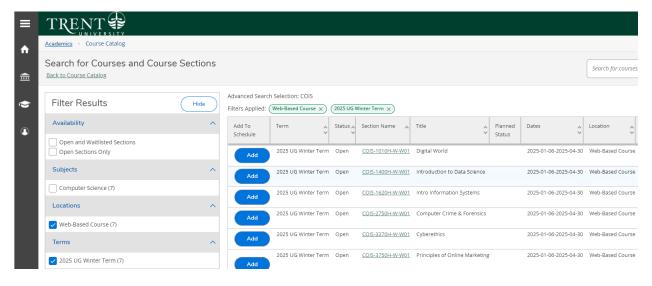
54. Click Search



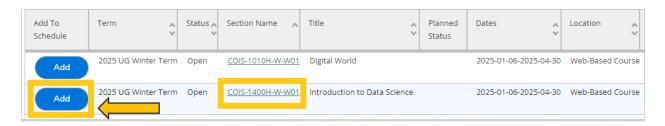
55. You will be directed to the course listing page. You will need to scroll through this page to locate the required **2025 UG Term 2 winter Computer Science web-based course**. The courses will appear in numerical order. On this step you are planning your courses.

Required Term 2 winter COIS web-based course:

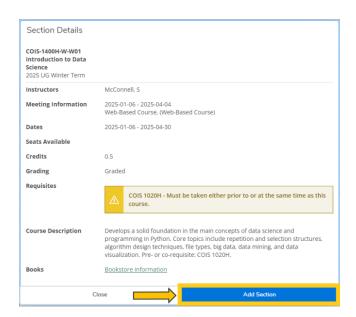
- COIS 1400H: Intro to Data Science
 - o COIS-1400H-W-W01



56. Locate COIS-1400H-W-W01 > click Add



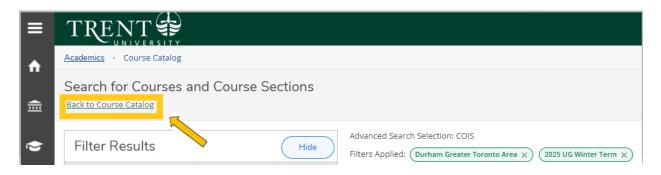
57. A pop-up menu will appear with additional course information, click **Add Section** (bottom right of screen)



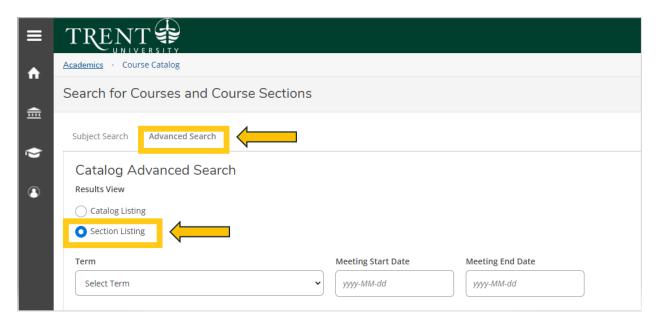
58. The course will then show as 'Planned', registration is not complete



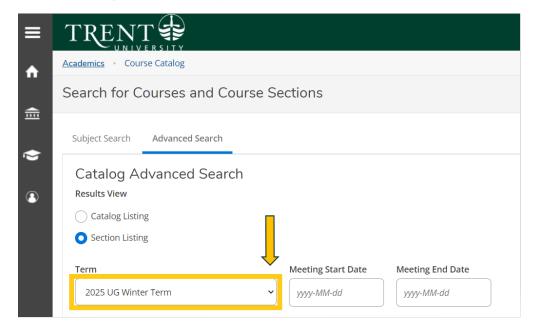
59. Once you have added the required COIS web-based winter course > Click **Back to Course**Catalog in the top left-hand corner of the page



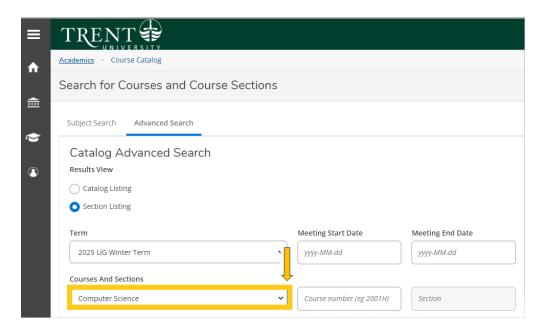
60. You will now need to locate the remaining required COIS winter courses. Using the Advanced Search Tab, under Results View, select **Section Listing**



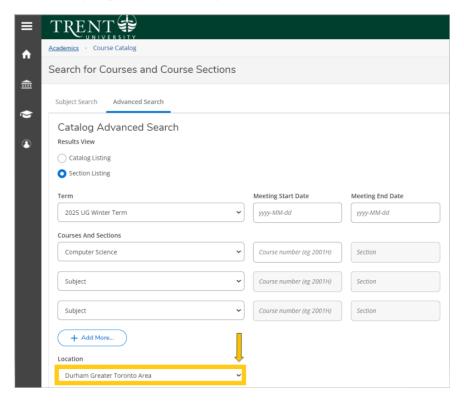
61. Under Term, select 2025 UG Winter Term from the drop-down menu



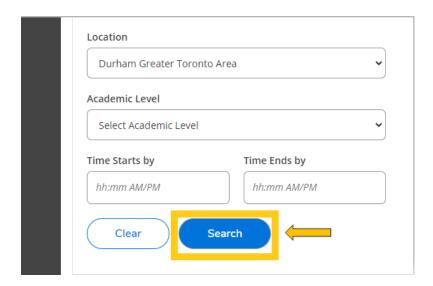
62. Under Courses And Sections, select **Computer Science** from the drop-down menu



63. Under Location, select Durham Greater Toronto Area from the drop-down menu



64. Click Search

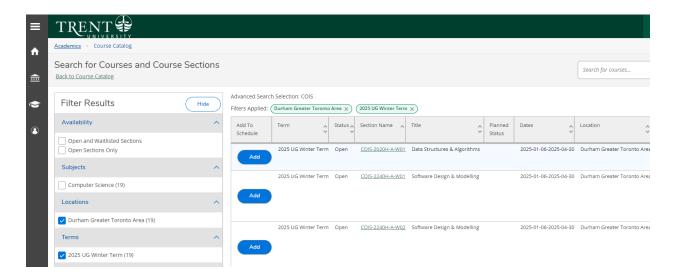


65. You will be directed to the course listing page. You will need to scroll through this page to locate the remaining required **2025 UG Term 2 winter Computer Science** course. The courses will appear in numerical order. On this step you are planning your courses.

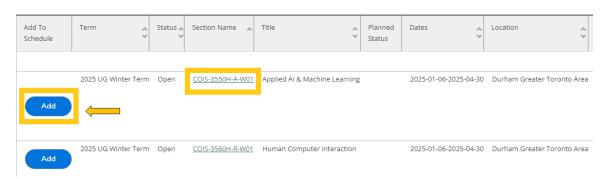
Required Term 2 winter COIS course:

COIS 3550H: Applied Artificial Intelligence and Machine Learning

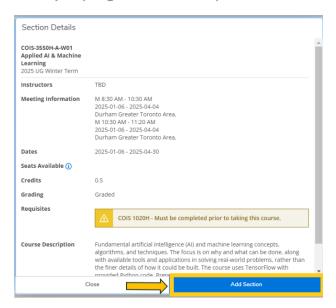
o COIS-3550H-A-W01



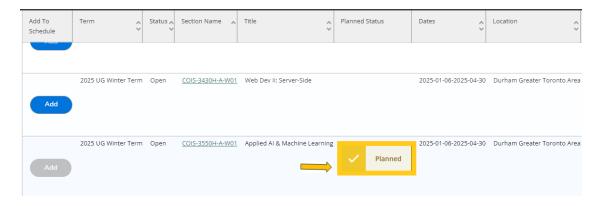
66. Locate, COIS-3550H-A-W01 > click Add



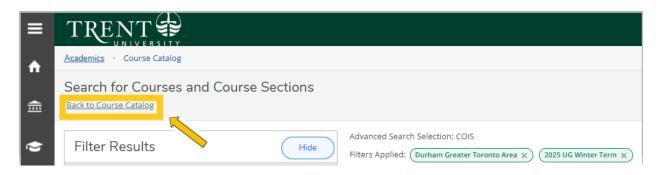
67. A pop-up menu will appear with additional course information, click **Add Section** (bottom right of screen)



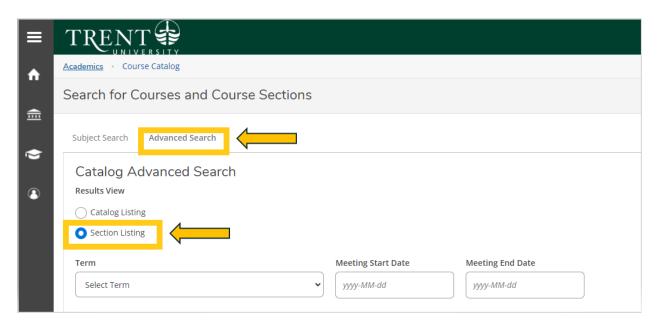
68. The course will then show as 'Planned', registration is not complete



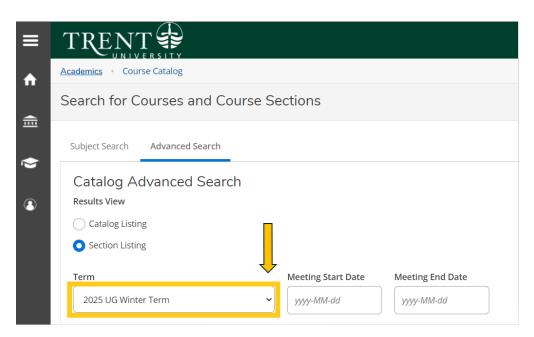
69. Once you have added the remaining required COIS winter courses > Click **Back to Course**Catalog in the top left-hand corner of the page



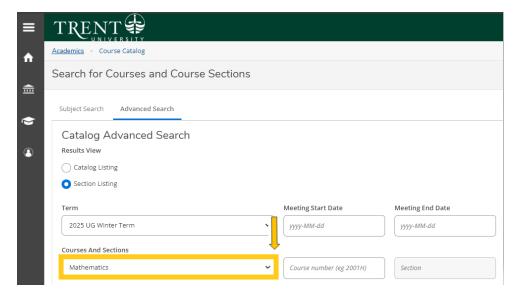
70. You will now need to locate the required MATH winter course. Using the Advanced Search Tab, under Results View, select **Section Listing**



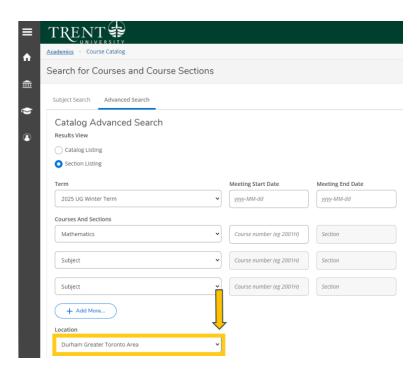
71. Under Term, select **2025 UG Winter Term** from the drop-down menu



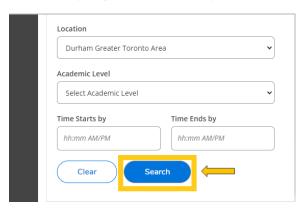
72. Under Courses And Sections, select Mathematics from the drop-down menu



73. Under Location, select **Durham Greater Toronto Area** from the drop-down menu



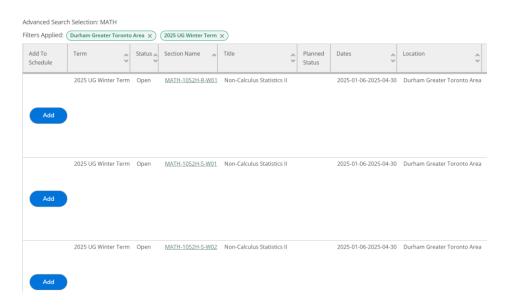
74. Click Search



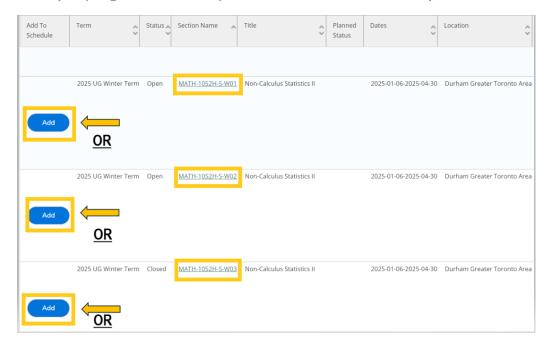
75. You will be directed to the course listing page. You will need to scroll through this page to locate the required **2025 UG Term 2 winter Mathematics** course. The courses will appear in numerical order. On this step you are planning your courses.

Required Term 2 winter MATH course:

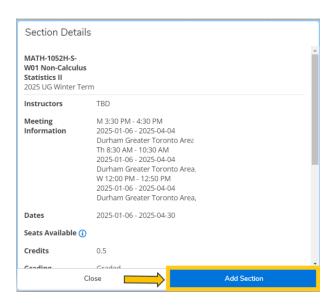
- MATH 1052H: Non-Calculus Statistics II
 - o MATH-1052H-S-W01 or MATH-1052H-S-W02 or MATH-1052H-S-W03



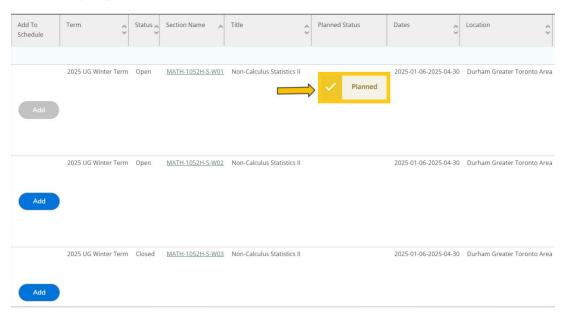
76. Locate MATH-1052H-S-W01 or MATH-1052H-S-W02 or MATH-1052H-S-W03 > click Add (add one section)



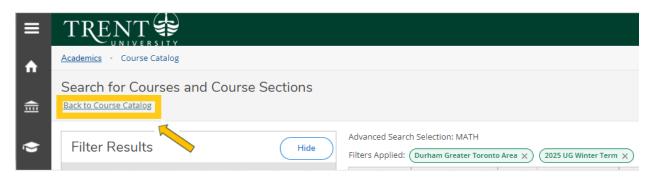
77. A pop-up menu will appear with additional course information, click **Add Section** (bottom right of screen)



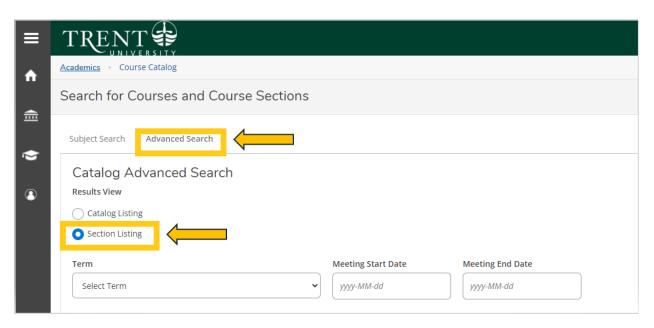
78. The course will then show as 'Planned', registration is not complete



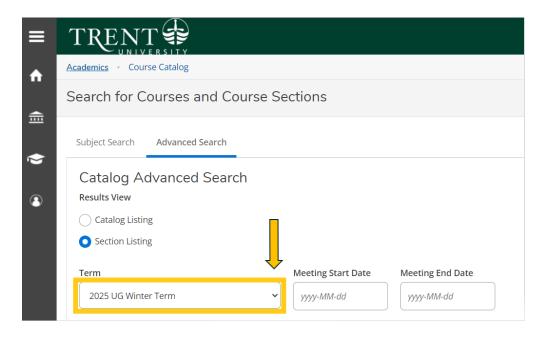
79. Once you have added the required MATH winter course > Click **Back to Course Catalog** in the top left-hand corner of the page



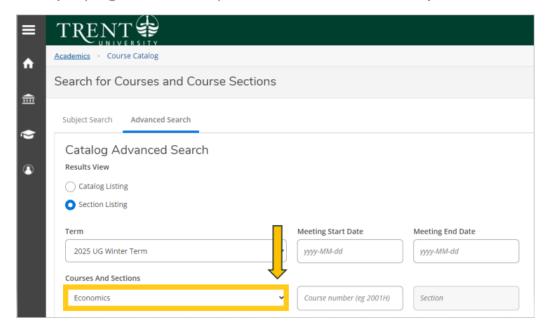
80. You will now need to locate the required ECON winter course. Using the Advanced Search Tab, under Results View, select **Section Listing**



81. Under Term, select **2025 UG Winter Term** from the drop-down menu



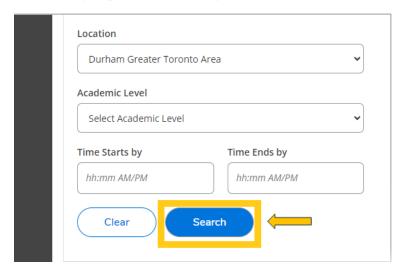
82. Under Courses And Sections, select **Economics** from the drop-down menu



83. Under Location, select **Durham Greater Toronto Area** from the drop-down menu

≡	TRENT		
•	Academics - Course Catalog		
 ••••	Search for Courses and Course Sections		
<u></u>	Subject Search Advanced Search		
	Catalog Advanced Search		
•	Catalog Listing		
	 Section Listing 		
	Term	Meeting Start Date	Meeting End Date
	2025 UG Winter Term	yyyy-MM-dd	yyyy-MM-dd
	Courses And Sections		
	Economics	Course number (eg 2001H)	Section
	Subject	Course number (eg 2001H)	Section
	Subject 🔻	Course number (eg 2001H)	Section
	+ Add More		
	Durham Greater Toronto Area		

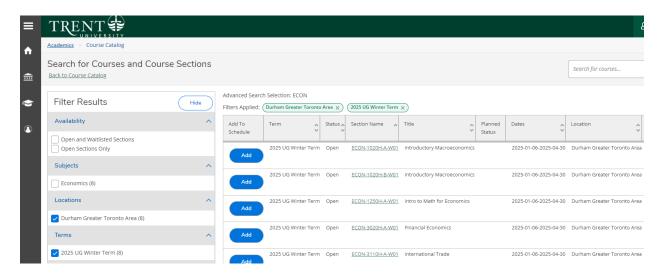
84. Click Search



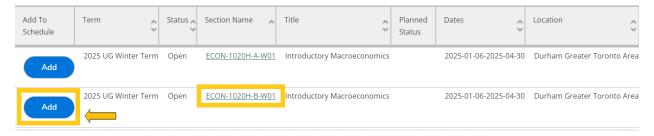
85. You will be directed to the course listing page. You will need to scroll through this page to locate the required **2025 UG Term 2 winter Economics** course. The courses will appear in numerical order. On this step you are planning your courses.

Required Term 2 winter ECON course:

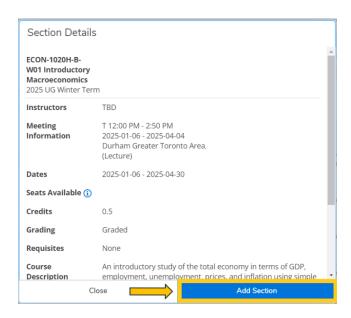
- ECON 1020H: Macro-Economics
 - ECON-1020H-B-W01



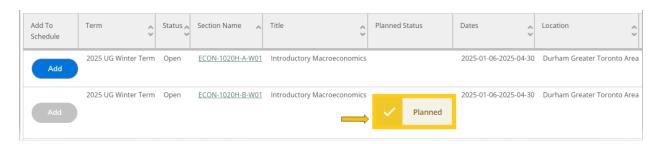
86. Locate ECON-1020H-B-W01 > click Add



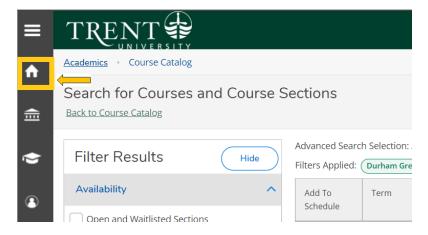
87. A pop-up menu will appear with additional course information, click **Add Section** (bottom right of screen)




88. The course will then show as 'Planned', registration is not complete



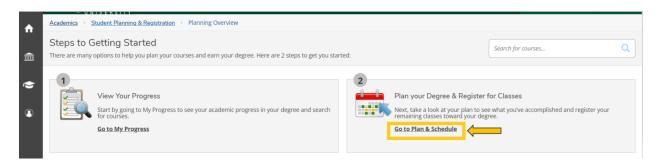
89. Once you have added the required Term 2 winter courses to your plan > go to left navigation pane > click on the **Home** button. This step will ensure you register for your courses.



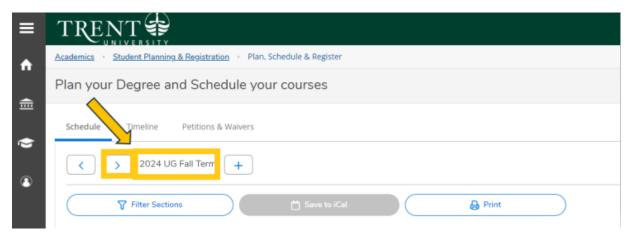
90. Click on 'Student Planning & Registration'. This is where you will register for your courses.



91. Click on 'Go to Plan & Schedule'

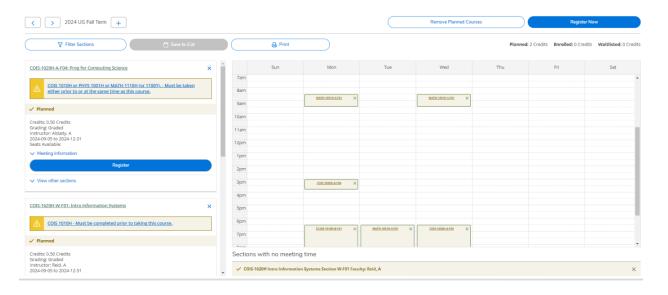


92. Click the right arrow to locate the term: 2024 UG Fall Term



93. You will see all the **fall** (term 1) planned courses in yellow/brown. Courses in yellow/brown are planned and not registered.

Note web courses will not appear in the calendar as they do not have a set-time. The web course will appear at the bottom of the calendar with the course code and name.



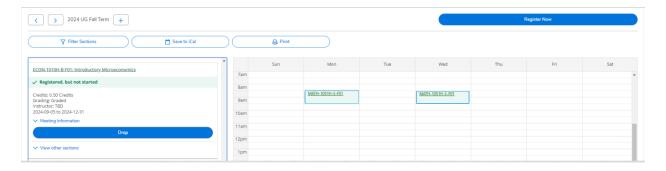
94. Click the blue 'Register Now (I accept financial responsibility for registering courses)' button in the top right corner to register in the fall courses (term 1).

If you receive an error regarding pre-requisites, please email durcerts@trentu.ca

If you receive an error that your offer has not yet been accepted, please email admissions@trentu.ca



95. Your **courses** will turn **green** once you have **successfully registered** in the **fall** courses (term 1).



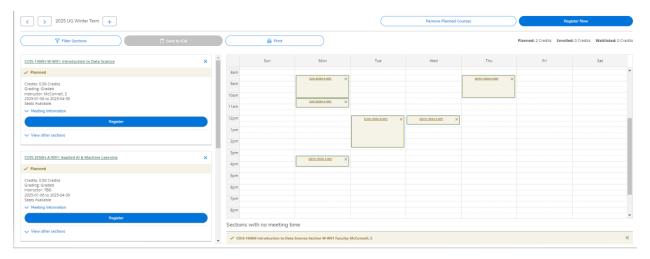
96. Next you will register for your winter courses (term 2).

Click the right arrow to locate the term: 2025 UG winter term



97. You will see all the **winter** (term 2) planned courses in yellow/brown. Courses in yellow/brown are planned and not registered.

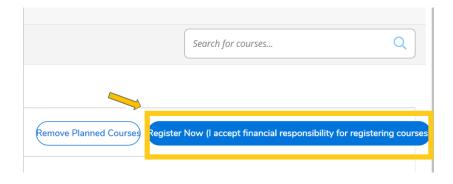
Note web courses will not appear in the calendar as they do not have a set-time. The web course will appear at the bottom of the calendar with the course code and name.



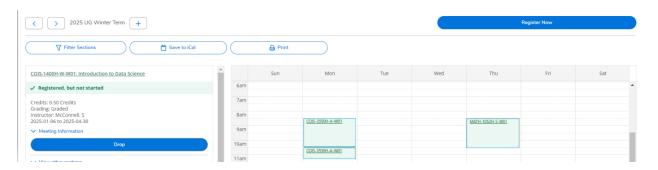
98. Click the blue 'Register Now (I accept financial responsibility for registering courses) button in the top right corner to register in the winter courses (term 2).

If you receive an error regarding pre-requisites, please email durcerts@trentu.ca

If you receive an error that your offer has not yet been accepted, please email admissions@trentu.ca



99. Your courses will turn green once you have successfully registered in the winter courses.



100. Congratulations, you are now registered for your Term 1 fall & Term 2 winter courses for the Durham Applied Artificial Intelligence & Financial Analytics Dual Post-Graduate Certificate!

Reminder: The last day to change/add courses for the fall term is September 19, 2024. After this date, no changes can be made.